Oregon's Economic Outlook

March 13th, 2017

Oregon Office of Economic Analysis

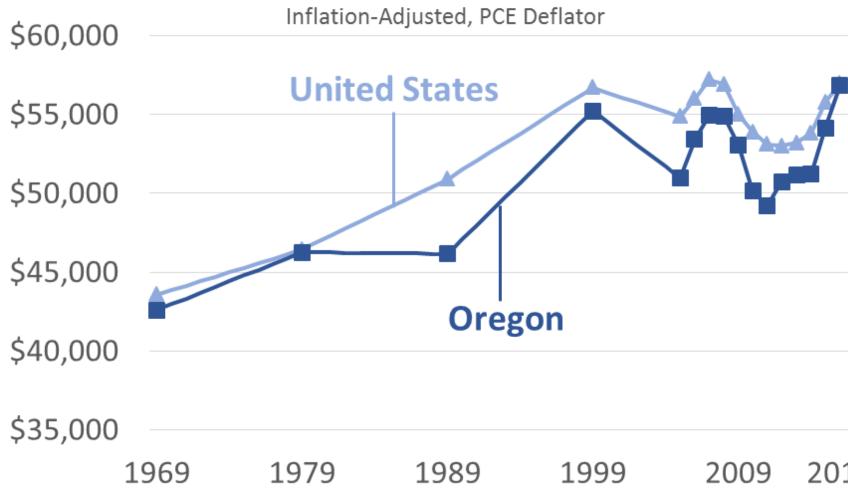
Josh Lehner

Disclaimer: The views expressed here are solely those of the presenter, they do not necessarily represent official State of Oregon policies or positions.



Growth Now Translating into Household Gains

Median Household Income







Supply Side Constraints

Near-Term Issues

- Labor
- Production Capacity
- New Technologies
- Trade Relations

Risks Worth Watching

- Credit Availability
- Raw materials
- Energy
- Infrastructure



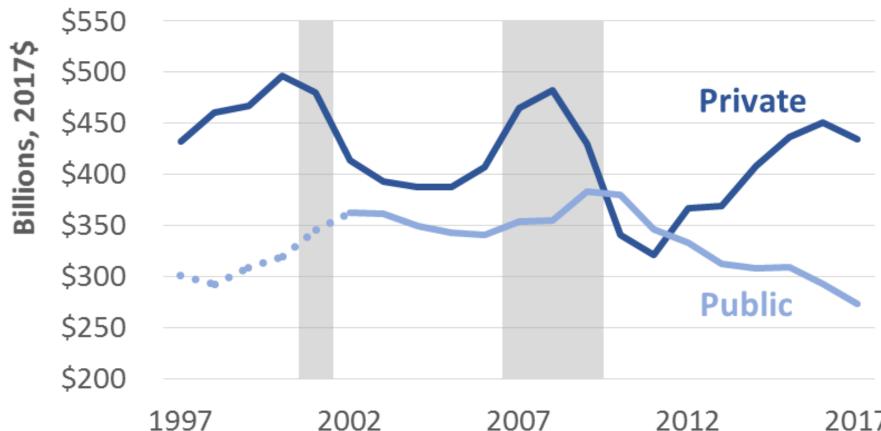




Strong Construction Rebound

U.S. Nonresidential Construction

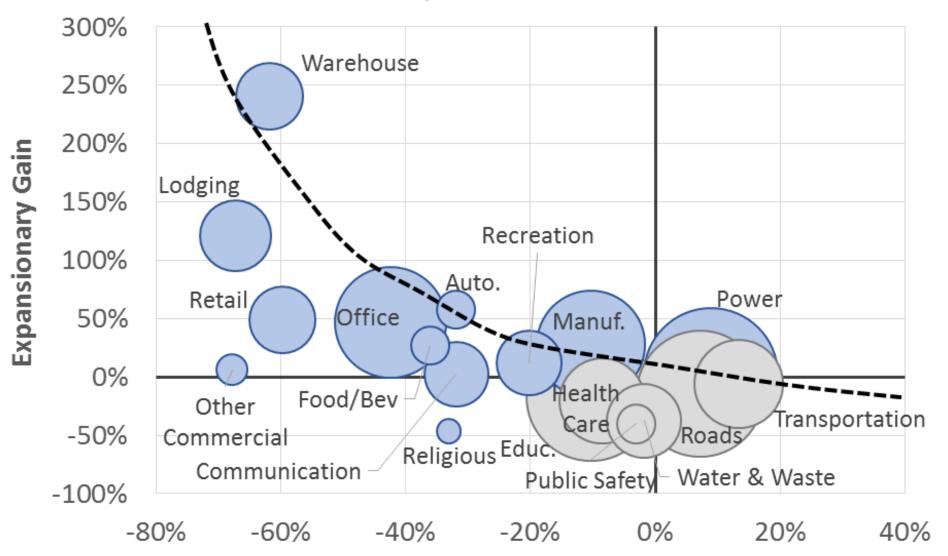
Value Put in Place Adjusted for Cost of Construction





U.S. Nonresidential Construction

Value Put in Place Adjusted for Cost of Construction

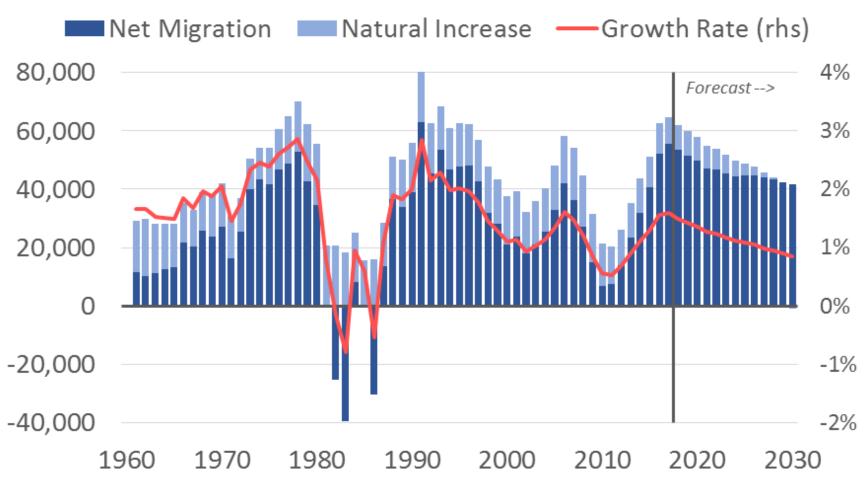


Recessionary Decline



Risk: Population Growth

Oregon Population Growth





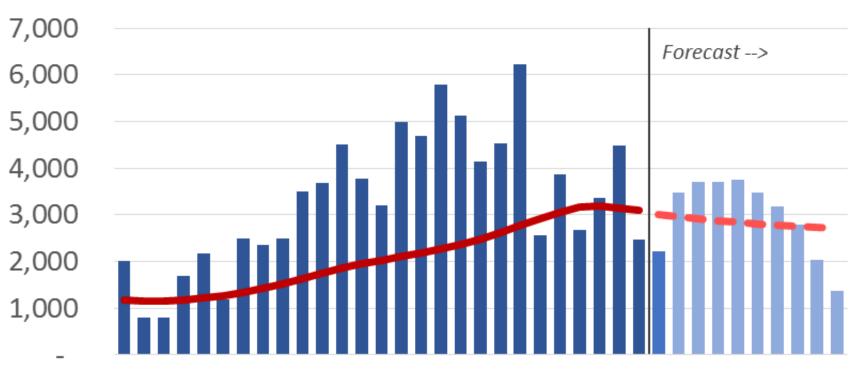
6



Outlook: Growth, but Slower

Oregon Employment Gains





2011 2012 2013 2014 2015 2016 2017 2018 2019 2020

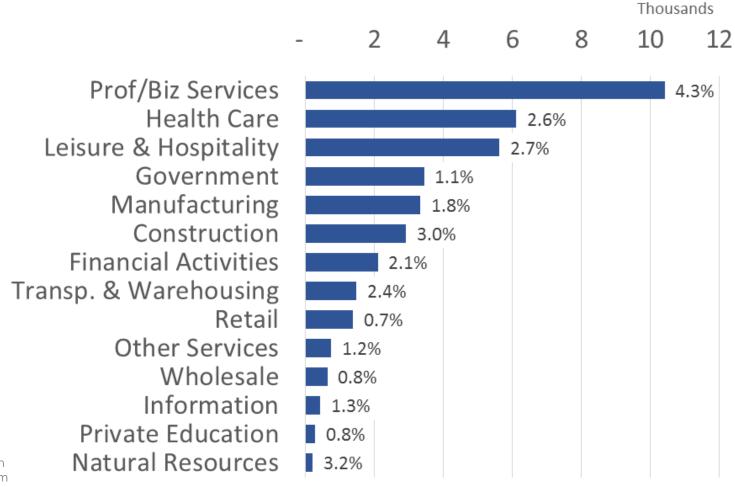




All Industries Growing

Big Service Sector Ones Move Needle

Oregon 2018 Employment Growth









Renewable Energy in Oregon

- •Small, but Growing Employment
 - 9,000 Jobs in Utilities
 - 1,800 Renewable Energy
 - 4,600 Solar Jobs
 - ½ installation, ¼ manufacturing
 - 4,500 Jobs in NAICS 54169
 - Other Scientific & Technical Consulting Services
- How Economists Think about Energy
 - Oil shocks, energy-intensity of GDP, business costs







Questions and Contact



joshua.lehner@oregon.gov (503) 378-4052



www.OregonEconomicAnalysis.com



@OR_EconAnalysis



